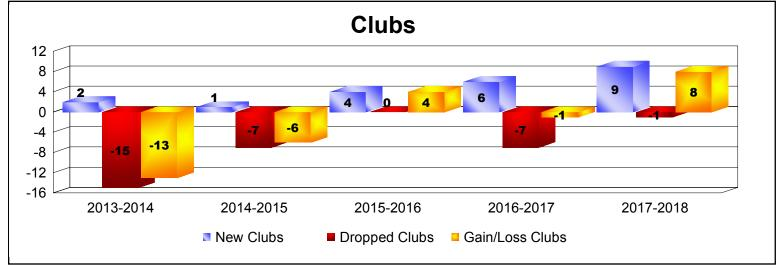
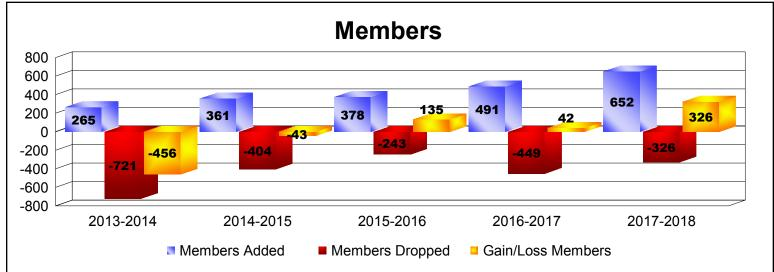
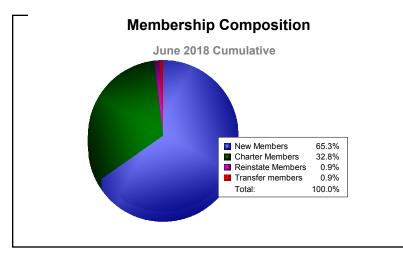
District B 3

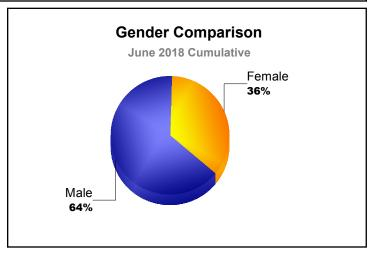
As of June 2018 Cumulative

Year	New Clubs	Dropped Clubs	Gain/ Loss Clubs	New Members	Charter Members	Reinstate Members	Transfer Members	Total Member Added	Total Members Dropped	Gain/ Loss Members
2013-2014	2	-15	-13	122	70	69	4	265	-721	-456
2014-2015	1	-7	-6	188	48	118	7	361	-404	-43
2015-2016	4	0	4	228	113	35	2	378	-243	135
2016-2017	6	-7	-1	299	182	7	3	491	-449	42
2017-2018	9	-1	8	426	214	6	6	652	-326	326
Average	4	-6	-2	253	125	47	4	429	-429	1









MBR0065 Page 1 of 1 8/27/2018 9:21:40AM